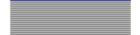


## 9L26010 Flat - Gray Ribbon 9L260XX Series







## **Description:**

Belden's .050" pitch gray ribbon cable was designed for general purpose electronic interconnect applications. The cable provides reliable mass-termination to standard IDC connectors.

## **Physical Characteristics (Overall)**

### Conductor

#### AWG:

# Conductors	AWG	Stranding	<b>Conductor Material</b>
10	26	7x34	TC - Tinned Copper

Conductor Spacing Center to Center: .050 +/- .002

Conductor Spacing Outside Center to Outside .45 +/- .008

Center:

#### Insulation

#### **Insulation Material:**

Insulation Material	Wall Thickness (in.)
PVC - Polyvinyl Chloride	.010

Insulation Resistance: >10, 000 Megaohms

## **Outer Shield**

#### **Outer Shield Material:**

Outer Shield Material Unshielded

## **Overall Cabling**

Overall Nominal Thickness: .038 +/- .002

Overall Nominal Width: .50 +/- .008

## **Mechanical Characteristics (Overall)**

Operating Temperature Range: -40°C To +105°C

# **Applicable Specifications and Agency Compliance (Overall)**

## **Applicable Standards & Environmental Programs**

UL AWM Style:	2651
UL Rating:	105°C, 300 V RMS, VW-1
CSA Specification:	AWM I A 105°C 300 V FT1
CSA Rating:	105°C, 300 V RMS, FT1
EU CE Mark:	Yes
EU Directive 2000/53/EC (ELV):	Yes
EU Directive 2002/95/EC (RoHS):	Yes
EU RoHS Compliance Date (mm/dd/yyyy):	07/01/2005
EU Directive 2002/96/EC (WEEE):	Yes
EU Directive 2003/11/EC (BFR):	Yes

# **Detailed Specifications & Technical Data**





## 9L26010 Flat - Gray Ribbon 9L260XX Series

CA Prop 65 (CJ for Wire & Cable):

MII Order #39 (China RoHS):

Yes

Flame Test

UL Flame Test:

CSA Flame Test:

FT1

Plenum/Non-Plenum

Plenum (Y/N):

No

# **Surface Printing (Overall)**

Surface Printing: BELDEN-T 26 AWG CSA AWM I A 105°C 300 V FT1 LL7874 (UL LOGO) AWM STYLE 2651 VW-1 E12683

# **Electrical Characteristics (Overall)**

## Nom. Characteristic Impedance:

Description	Impedance (Ohm)		
(GS)	135		
(GSG)	90		

#### Nom. Inductance:

Description	Inductance (µH/ft)		
( /	.23		
@ 1 MHz (GSG)	.15		

#### Nom. Capacitance Conductor to Conductor:

Description	Capacitance (pF/ft)
@ 1 kHz (GSG)	23
@ 1 MHz (GS)	11
@ 1 MHz (GSG)	18

## **Nominal Velocity of Propagation:**

Description	VP (%)	
	67.6	

#### **Nominal Delay:**

Delay (ns/ft) 1.48 NS/FT. (GSG)

#### Nom. Conductor DC Resistance:

DCR @ 20°C (Ohm/1000 ft) 43 OHMS/1000 FT. MAX.

## Nom. Attenuation:

Freq. (MHz)	Attenuation (dB/100 ft.)
10	3.9
20	6.4
30	8.7
40	13
50	16.9
60	20.1
70	22.5
80	23.9
90	25.1
100	26.4

#### Max. Operating Voltage - UL:

Voltage 300 V RMS

#### Max. Recommended Current:

Current	
1.5 Amps per conductor @ 20°C	

# **Detailed Specifications & Technical Data**

## **ENGLISH MEASUREMENT VERSION**



# 9L26010 Flat - Gray Ribbon 9L260XX Series

**Dielectric Withstand Voltage:** 2, 000 V RMS

Typical Unbalanced Crosstalk:

Description	Pulse Rise Time (NS) (MHz)	Near End % (MHz)	Far End % (MHz)
10 ft. sample length	3	5.2	6.2
10 ft. sample length	5	4.2	5
10 ft. sample length	7	3.3	3.8

# Notes (Overall)

Notes: GS=Ground-Signal Mode; GSG=Ground-Signal-Ground Mode

# Polarity Identification (Overall)

Polarity Identification: BLUE POLARITY STRIPE ON #1 CONDUCTOR

# **Put Ups and Colors:**

Item #	Putup	Ship Weight	Color	Notes	Item Desc
9L26010 008H100	100 FT	1.600 LB	GRAY		10 #26 STR PVC RIBBON
9L26010 008H300	300 FT	4.800 LB	GRAY		10 #26 STR PVC RIBBON

# **Gray Ribbon 9L260XX Series**

.050" Pitch, 26 AWG, PVC

#### **Product Description**

Belden's (9L260XX series) .050" pitch extruded gray ribbon cable was designed for general purpose electronic interconnect applications where higher current carrying capacities are required. The design also conforms to the electrical performance specifications outlined by the SCSI-3 parallel interface document. As with the 9L280XX series, the cable provides reliable mass-termination to standard .100" contact IDC connectors, flexibility, consistent electricals and breakouts can be made easily with the tear feature design. In addition, the overall cable thickness is only .038" ± .002" allowing mateability with all standard IDC connectors. The cable is constructed of stranded 26 AWG (7x34) tinned copper conductors. Insulation material consists of Gray PVC, with a Blue polarity stripe for proper circuit alignment. Various conductor counts are standard; other sizes are available upon request. The cable is UL approved and CSA certified, and passes the VW-1 Vertical Wire Flame Test.

Color Code: Gray with Blue polarity stripe (standard).

Application: Internal interconnection or internal wiring of electronic equipment.

#### **Physical Specifications**

Conductor	26 AWG (7x34) Tinned Copper
Insulation	.010" Nom. Wall Gray PVC
Pitch	.050" ± .002"
Temperature Rating	-40 to +105°C
Flammability Rating	UL: VW-1; CSA: FT1
UL Approval	File #E12683, Style 2651
CSA Approval	File #LL7874, CSA AWM I A 105°C 300V FT1
Packaging	H100, H300, R300

## **Electrical Specifications**

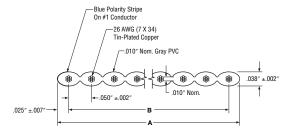
Voltage Rating	300V RMS
Current Rating	1.5A
Conductor Resistance	43Ω/1000 ft.
Insulation Resistance	>1 x 10¹⁰Ω • 10 ft. (3m)
Impedance*	90Ω
Capacitance* (@ 1 MHz)	18 pF/ft. (59.06 pF/m)
Inductance* (@ 1 MHz)	.15 μH/ft. (.49 μH/m)
Propagation Delay*	1.48 ns/ft. (4.85 ns/m)

<sup>\*</sup>Test Configuration: G-S-G (ground-signal-ground).

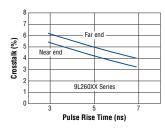
Part No.	No. of Cond.	Dimensions			
Standard [UL & CSA]		Width "A"		Span "B"	
		Inch	mm	Inch	mm
9L26010	10	.50 ±.008	12.70 ±.20	.45 ±.008	11.43 ±.20
9L26014 <sup>††</sup>	14	.70 ±.008	17.78 ±.20	.65 ±.008	16.51 ±.20
9L26016**	16	.80 ±.008	20.32 ±.20	.75 ±.008	19.05 ±.20
9L26020 <sup>++</sup>	20	1.0 ±.008	25.40 ±.20	.95 ±.008	24.13 ±.20
9L26025**	25	1.25 ±.008	31.75 ±.20	1.20 ±.008	30.48 ±.20
9L26026 <sup>††</sup>	26	1.30 ±.008	33.02 ±.20	1.25 ±.008	31.75 ±.20
9L26034**	34	1.70 ±.008	43.18 ±.20	1.65 ±.008	41.91 ±.20
9L26040 <sup>†</sup>	40	2.00 ±.012	50.80 ±.30	1.95 ±.012	49.53 ±.30
9L26068**	68	3.40 ±.012	86.36 ±.30	3.35 ±.012	85.09 ±.30

<sup>\*\*</sup> Available in H100 packaging only.

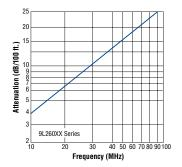
#### **Dimensions**



#### **Unbalanced Crosstalk\***



#### Attenuation\*





<sup>†</sup> Not available in H300 packaging. †† Not available in R300 packaging.